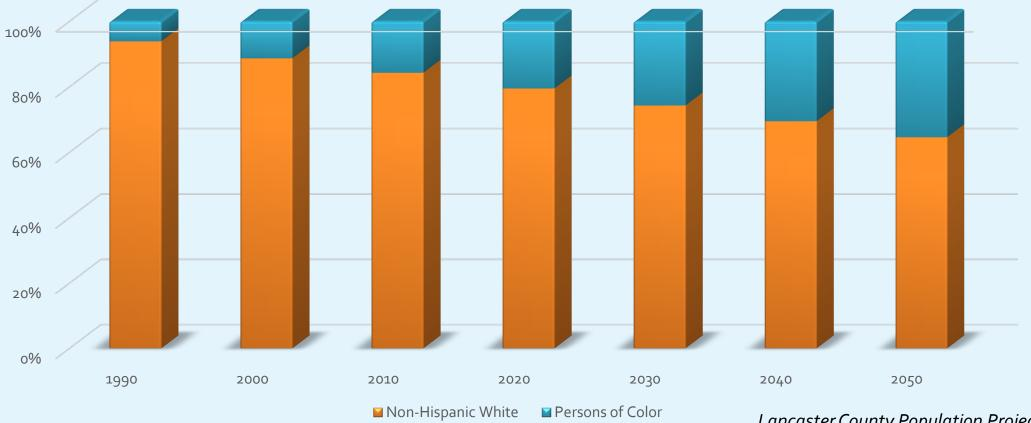
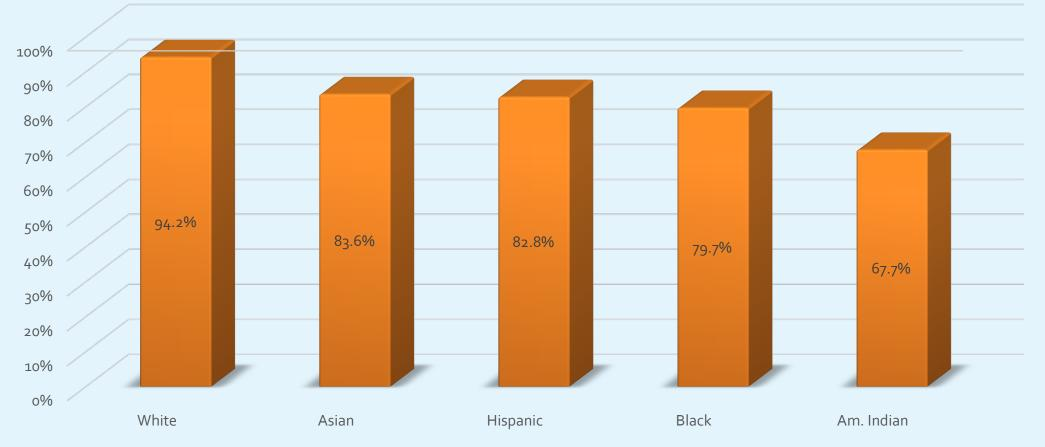
#### Population by Race in Lancaster County Actual and Projected 1990-2050



Lancaster County Population Projections, UNO, Center for Public Affairs Research

# First Trimester Care by Race/Ethnicity



Lincoln-Lancaster County Health Department

### All Health Professionals

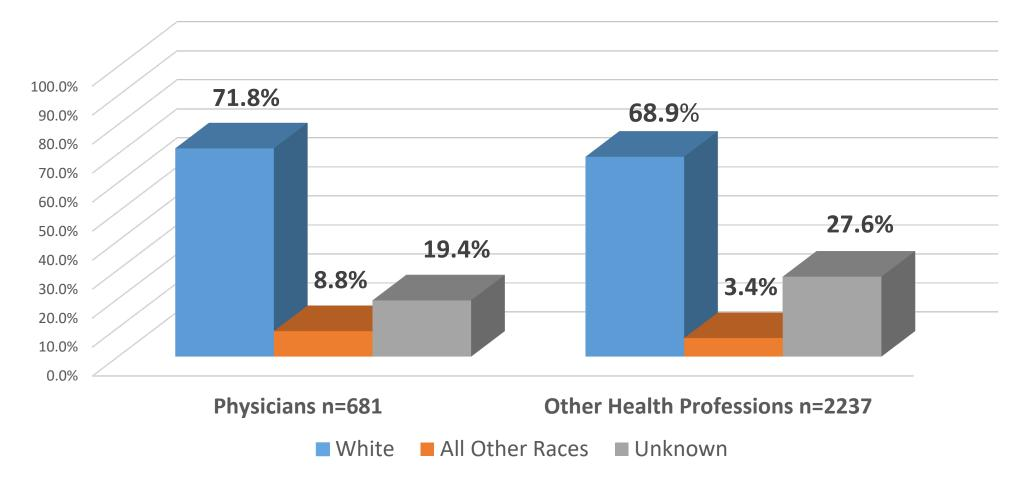
Lancaster County, NE

Specialty	#	
Physician	681	
Advanced Practice Registered Nurse (APRN)	411	
Physician Assistant (PA)	242	
Pharmacist	280	
Dentist	210	
Occupational Therapist	149	
Physical Therapist	275	
Behavioral Health	670	
TOTAL	2918	

Source: UNMC, Health Professions Tracking Service, 2/2023

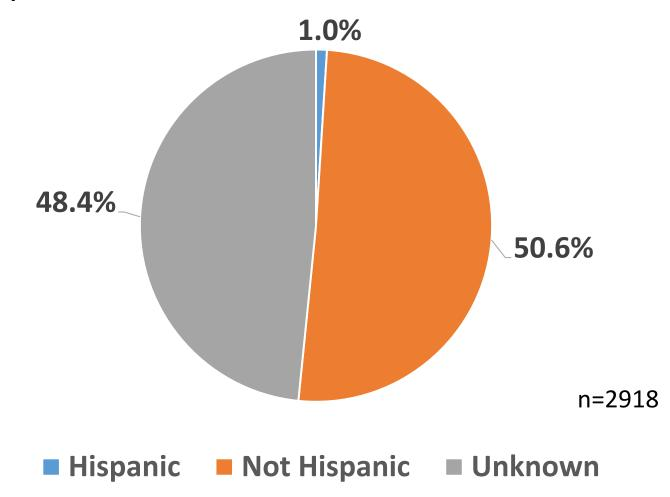
## Health Professionals by Race

Lancaster County, NE



Source: UNMC, Health Professions Tracking Service, 2/2023

#### All Health Professionals by Hispanic Ethnicity Lancaster County, NE



## Health Equity

Bryan Health's approach to providing every patient an equitable opportunity to have a great outcome



#### Historical Foundation

"...To contribute to the long list of sympathetic friends, who have undertaken, at much sacrifice and work, a perpetual service to the distressed and unfortunate in this *unceasing profession to serve humanity."* 

-Bryan Memorial Hospital 20 year anniversary publication, 1946



Bryan Health Strategic Plan: Elevate 23

- Strategy A: Demonstrate Quality and Value
- Strategy B: Virtual Care Strategies
- **Strategy C:** Develop the Workforce of Today & Tomorrow
- Strategy D: Thoughtfully Expand our Footprint

Strategy E: Improve Community Health



#### DS E: Improve Community Health Tactic Teams

E1 – REaL data for patients, providers, and employees

E2 – Clinical outcome stratification in cancer screening, hypertension, and behavioral health screening

E<sub>3</sub> – Intentional focus on workforce diversity at Bryan College of Health Sciences, providers (APPs & MDs), and leadership

E4 – Education & Affinity Groups



#### Provider Diversity

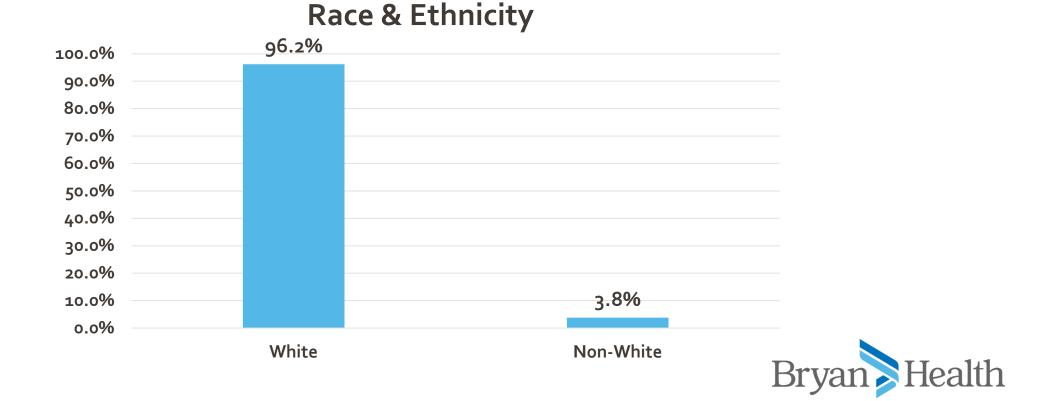
- Launched a new method of demographic information collection, August 2022
- Have approximately 1/3 of our providers demographic information and will have complete information by Spring 2024

Race/Ethnicity	Bryan Health	Lincoln/Lancaster County
White, Non-Hispanic (Ethnicity)	98%	80.1%
Hispanic/Latino (Ethnicity)	2%	7.8%
Asian	6%	4.7%
Black	1%	4.4%
Two or More	N/A	3.2%



#### Leadership

- Senior team diversity increased over the last 6 years, both gender & by race/ethnicity
- Diversity opportunity provided through Administrative Fellowship and the pipeline created for future leadership





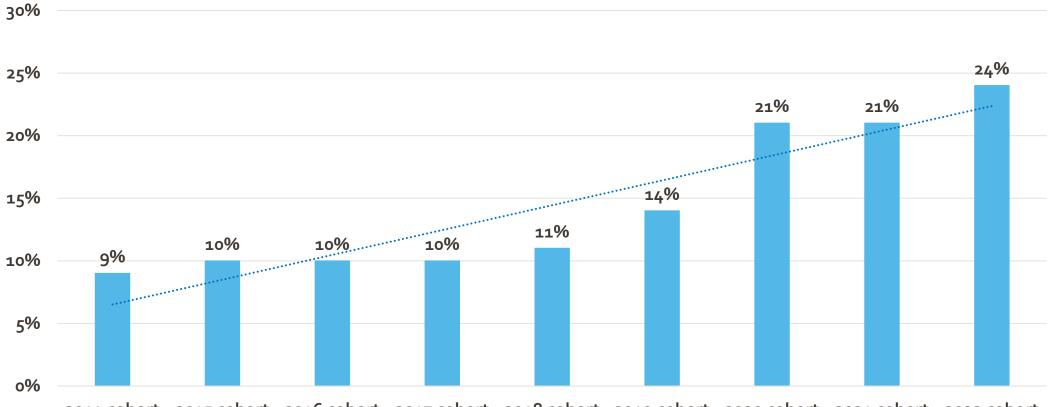
#### **Current Bryan Health Workforce Race & Ethnicity**

100.0%								
90.0%								88.0%
80.0%								
70.0%								
60.0%								
50.0%								
40.0%								
30.0%								
20.0%								_
10.0%	0.3%	2.8%	2.4%	4.0%	0.2%	1.6%	0.8%	_
0.0%	AMERICAN INDIAN/ALASKAN NATIVE	ASIAN	BLACK OR AFRICAN AMERICAN	HISPANIC OR LATINO	NAT HAWAIIAN/OTHER PAC ISLAND	TWO OR MORE RACES	UNKNOWN	WHITE



#### Bryan College of Health Science Student Diversity

#### **Diverse Student Enrollment**



2014 cohort 2015 cohort 2016 cohort 2017 cohort 2018 cohort 2019 cohort 2020 cohort 2021 cohort 2022 cohort



#### Forward Progress

- Increased board diversity
- Implementation of gender identity module in Epic, electronic medical record
- Unconscious bias and diversity education provided to all staff
- Hiring of diverse and bilingual staff
- Routinely connecting with community organizations to identify opportunity
- Partnership with Lincoln Literacy for ESL students to become CNA's or phlebotomist
- Lincoln Northwest High School health focus program, launched August 2022
- Regular programming on Telemundo, Radio Lobo, and Fiesta

